

**North Pacific Fisheries Commission** 

NPFC-2023-SWG MSE PS04-Final Report

## North Pacific Fisheries Commission 4<sup>th</sup> Meeting of the Joint SC-TCC-COM Small Working Group on Management Strategy Evaluation for Pacific Saury (SWG MSE PS)

31 August – 2 September 2023 Port Vila, Vanuatu

## REPORT

Agenda Item 1. Introductory items

- 1.1 Opening of the meeting
- 1. The 4<sup>th</sup> meeting of the joint SC-TCC-COM Small Working Group on Management Strategy Evaluation for Pacific Saury (SWG MSE PS) was held in a hybrid format, with participants attending in-person in Port Vila, Vanuatu, or online via WebEx. The meeting was attended by Members from Canada, China, the European Union, Japan, the Republic of Korea, the Russian Federation, Chinese Taipei, the United States of America, and the Republic of Vanuatu. The Pew Charitable Trusts (Pew) attended as an observer. Dr. Larry Jacobson participated as an invited expert. The meeting was chaired by Dr. Toshihide Kitakado (Japan) and Mr. Derek Mahoney (Canada), the co-Chairs of the SWG MSE PS.
- 2. Mr. Mahoney opened the meeting and welcomed the participants.
- 3. Mr. Felix Toa Ngwango, Principal Compliance Officer of the Vanuatu Fisheries Department, welcomed the participants to Vanuatu and stated that their presence was an expression of their shared commitment to the advancement of collective goals. He also noted that SSC PS11 had concluded successfully with highly fruitful discussions, and hoped that this momentum and spirit of cooperation would be maintained during the SWG MSE PS. Lastly, Mr. Ngwango expressed his hope that the collective efforts of the SWG MSE PS would contribute to the wellbeing of the Pacific saury stock.

## 1.2 Adoption of agenda

4. The agenda was adopted without revision (Annex A). The List of Documents and List of Participants are attached (Annexes B, C).

## 1.3 Meeting logistics

2nd Floor Hakuyo Hall, Tokyo University of Marine Science and Technology, 4-5-7 Konan, Minato-ku, Tokyo 108-8477, JAPAN TEL +81-3-5479-8717 FAX +81-3-5479-8718 Email secretariat@npfc.int Webwww.npfc.int

- 5. The Science Manager, Dr. Aleksandr Zavolokin, outlined the meeting arrangements.
- 6. Mr. Alex Meyer was selected as rapporteur.

Agenda Item 2. Overview of the outcomes of previous NPFC meetings

2.1 SWG MSE PS03

 Dr. Kitakado (hereafter "co-Chair") presented the outcomes and recommendations from the SWG MSE PS03 meeting.

## 2.2 SSC PS11

8. The co-Chair presented the outcomes and recommendations from the 11<sup>th</sup> Meeting of the Small Scientific Committee on Pacific Saury (SSC PS11).

## 2.3 COM07

- 2.3.1 CMM 2023-08 for Pacific Saury
- 9. The Science Manager presented the outcomes from the 7<sup>th</sup> Commission meeting, including an overview of Conservation and Management Measure (CMM) 2023-08 for Pacific Saury.

## 2.3.2 NPFC Performance Review

- 10. The Science Manager presented an overview of the NPFC Performance Review and outlined some recommendations from the Performance Review report that concern Pacific saury.
- 11. The co-Chair informed the SWG MSE PS that, in consultation with Mr. Mahoney, he would draft the proposed response to these recommendations while liaising with the SC Chair and the Secretariat by the next SWG MSE PS meeting in January 2024.

## 2.3.3 Resolution on Climate Change

12. The Science Manager presented an overview of the Resolution on Climate Change.

## Agenda Item 3. Overview of MSE

- 3.1 Roles of SWG MSE PS in the NPFC process
- 3.2 Basic principles of MSE
- 3.3 Roles of harvest control rules (HCRs) and management procedures (MPs)
- 13. The co-Chair presented an overview of an MSE process (NPFC-2023-SWG MSE PS04-IP01), including the role of the SWG MSE PS, the basic principles of an MSE, the roles of harvest control rules (HCR) and management procedures (MP), and the advantages of MPs under MSE over traditional approaches.

- 14. The SWG MSE PS noted that tuning is often a part of other regional fisheries management organizations' (RFMOs') MSE processes but that the SSC PS had agreed not to conduct tuning as there are still multiple candidate HCRs being considered and it is not possible to set the tuning criteria.
- 15. The SWG MSE PS noted the importance of using consistent terminology when discussing the MSE process and that sometimes, multiple terms are used to describe the same concept, for example "performance indicators," "performance measures," and "performance metrics," which can cause confusion. In this particular case, the SWG MSE PS indicated its preference for the term "performance indicators."

#### 3.4 Examples in other RFMOs

- Pew gave a presentation on examples of MSE processes from other RFMOs and publicly available resources for better understanding the MSE process (NPFC-2023-SWG MSE PS04-OP01).
- 17. The SWG MSE PS suggested that it may be worthwhile reviewing other RFMOs' MSE processes for other species that, like Pacific saury, are short-lived.

#### 3.5 Quick demonstration of MSE

- 18. The co-Chair presented a quick demonstration of how an MSE works using a Shiny application.
- 19. The co-Chair explained that he would make the current version of the Shiny application available to Members as a demonstration tool, so that they could try testing various HCRs and parameters for better understanding the MSE process. He cautioned that the current version does not include the latest data and has not been adjusted to reflect the discussions of SSC PS11. He further explained that, to conduct the final simulations, he would use a tool that has a different user interface to the Shiny application but has the same underlying code, while using the most up-to-date data and updating the specifications to reflect the discussions of SSC PS11 and SWG MSE PS04.
- 20. The invited expert suggested that it would be useful to keep track of the various runs that Members conduct using the Shiny application and suggested that all output graphs should describe the following information:
  - (a) Parameters used
  - (b) Date run

- (c) Version number of the Shiny application
- (d) Name of user
- (e) Indication that this is a "draft" simulation

## 3.6 Discussion

21. The SWG MSE PS agreed that including economic factors, such as relative revenue, cost and profit, as performance indicators, would be useful for communicating the potential impact of different HCRs to managers and stakeholders. However, the SWG MSE PS acknowledged that it may be difficult to develop such performance indicators for the short-term HCR and perhaps they would be more appropriate for the longer-term MSE process.

Agenda Item 4. Review progress on development of an HCR as a short-term task

22. The SWG MSE PS reviewed and finalized the draft specification of simulation for testing HCRs prepared by SSC PS11 (Annex D).

## 4.1 Management objectives, reference points and tuning criteria

- 23. The SWG MSE PS reviewed and updated the three types of management objectives discussed at SWG MSE PS01, SWG MSE PS02, and SWG MSE PS03. The SWG MSE PS agreed to continue discussions around these three objectives below, putting higher priority on (a).
  - (a) Recovery of the stock (prioritized objective):
    - i. The stock status is recovered above B<sub>tar</sub> within 5 years with 50% probability.
    - ii. The stock status is maintained above the  $B_{tar}$  level in each of years 6-10 with 50% probability.
  - (b) Avoiding unsustainable state of the stock (secondary objective):
    - i. The annual probability in each of years 6-10 that the stock drops below  $B_{lim}$  should not exceed 10%.
    - ii. The annual probability in each of years 6-10 that fishing mortality is above  $F_{lim}$  should not exceed 10%.
  - (c) Achieving high and stable catch (tertiary objective):
    - i. Average catch over years 6-10 is as high as possible.
    - ii. Catch in each of years 6-10 is as stable as possible.
- 24. The SWG MSE PS noted that numerical specifications such as probabilities and target years stated in the objectives above may require adjustment after the simulation is carried out if none of the evaluated HCRs can meet the management objectives.
- 25. The SWG MSE PS considered the three target reference points considered by the SSC PS and

agreed to use the target reference point based on  $B_{MSY}$ , noting that the Convention stipulates that measures shall ensure fisheries resources are maintained at or restored to levels capable of producing MSY, and that MSY-based reference points are commonly used in many other RFMOs.

## 4.2 Conditioning of operating models (OMs)

- 26. The SWG MSE PS noted the previous discussions on the conditioning of OMs by the SWG MSE PS and the SSC PS and updated the OM specifications.
- 27. The SWG MSE PS agreed to include additional process error assumptions as sensitivity analyses taking into account past periods of high and low productivity. The sensitivity analyses will help to evaluate the potential decadal variation of population dynamics identified in previous studies for the Pacific saury stock.
- 28. The SWG MSE PS noted that changes in the productivity of the system will violate assumptions of stationarity in models, thus changing MSY, B<sub>MSY</sub>, F<sub>MSY</sub> and the speed of stock response to environmental change and/or fishing. This should be explored in future simulations examining the process errors in the determination of stock status and management procedures when developing the future full MSE framework.
- 29. The SWG MSE PS agreed on a reference scenario and two sensitivity scenarios for simulating the process error as follows:

	Model	Value	Note	Scenario
M1	IID log-normal	Process error	Tau is a median	Reference scenario
	assumption	$\sim N(0, tau^2)$	process error CV in	
			2023 BSSPM.	
M2	IID log-normal	Process error		(Sensitivity scenario)
	assumption with	~ N(-0.15,		"Climate impacts cause
	a mean	tau^2)		negative productivity"
	adjustment			scenario
M3	IID log-normal	Process error		(Sensitivity scenario)
	assumption with	$\sim N(0.1, tau^{2})$		"Climate impacts cause
	a mean			positive productivity"
	adjustment			scenario

30. The SWG MSE PS noted that asymmetrical assumptions of negative and positive process errors are appropriate because 0.15 is the approximate average of historical process errors during a less productive period and 0.1 is the approximate average of historical process errors during a productive period.

#### 4.3 Candidate HCRs and constraints therein

- 31. The SWG MSE PS considered the candidate HCRs and the constraints therein. The SWG MSE PS indicated its preference for HCR1 as the short-term HCR. The SWG MSE PS agreed to also run simulations to test HCR0 as a contrast for evaluating HCR1. The SWG MSE PS reaffirmed the potential value of HCR2 and HCR3 in that they allow for the adjustment of the total allowable catch based on the stock assessment result one year ago during the fishing season, which is important in light of Pacific saury's short lifespan and interannual fluctuation in recruitment strength, but recognized that their development and analysis would require additional time and that they were therefore not appropriate for consideration for the short-term HCR. The required analyses will be deferred until after the development of age-structured models, which may alleviate some of the problems with lags in the management process.
- 32. Regarding additional elements for the specification of HCRs, the SWG MSE PS agreed to add consideration of a range of constraints, including no constraint, for the maximum allowable change (MAC) in TAC.

#### 4.4 Performance indicators

33. The SWG MSE PS reviewed and updated the performance indicators discussed at SWG MSE PS01, SWG MSE PS02, and SWG MSE PS03 (Annex D).

#### 4.5 Simulation platform

34. The co-Chair reiterated that he would update the simulation platform with the most up-to-date data and specifications that reflect the discussions of SSC PS11 and SWG MSE PS04.

#### 4.6 Template for presentation of results

35. The SWG MSE PS agreed to continue to discuss how to present the results of the MSE, noting the importance of clear communication and ease of understanding.

#### 4.7 Other matters

36. No other matters were discussed.

# Agenda Item 5. Discussion toward development of management procedures (MPs) as a mid-term goal

- 5.1 Management objectives and some constraint conditions for the regulation of fishery
- 5.2 Technical matters on operating models, MPs, performance measures and simulation
- 37. The SWG MSE PS agreed to focus on its short-term goal until sufficient progress is made and

to defer discussions on its mid-term goal.

## Agenda Item 6. Implementation schedule and safeguard for exceptional circumstances

#### 6.1 Implementation schedule of an HCR

38. The SWG MSE PS reviewed and maintained the implementation schedule agreed to at the SWG MSE PS03 meeting (Annex D).

#### 6.2 Mid-term plan of implementation and its review process

39. The SWG MSE PS agreed to focus on its short-term goal until sufficient progress is made and to defer discussions on its mid-term goal.

#### 6.3 Definition of exceptional circumstances

40. The SWG MSE PS agreed not to define exceptional circumstances at this time. The SWG MSE PS noted that it would review the results of the MSE simulations at its next meeting and could consider whether or not the definition of exceptional circumstances is necessary at that time.

#### Agenda Item 7. Other matters

41. The SWG MSE PS noted the importance of capacity building efforts, such as multiple rounds of workshops, to facilitate deeper understanding of MSE and associated elements, such as HCRs by managers and stakeholders including the possible need for resources from NPFC.

#### Agenda Item 8. Timeline and future process

- 8.1 Timeline
- 42. The SWG MSE PS reviewed the timeframe agreed to at SWG MSE PS03 and updated it (Annex E).

#### 8.2 Future process with assistance of SSC PS

43. The SWG MSE PS noted that the results of the MSE simulation would be presented at SSC PS12 for technical feedback and that the final results would be presented at SWG MSE PS05.

#### 8.3 Workplan till SWG MSE PS05 meeting

44. The SWG MSE PS re-affirmed a workplan of intersessional activities until the 5<sup>th</sup> SWG MSE PS meeting and 8<sup>th</sup> Commission meeting (Annex E).

#### Agenda Item 9. Recommendations to the Commission

45. The SWG MSE PS recommends that the Commission consider capacity building efforts to facilitate deeper understanding of MSE and HCRs by managers and stakeholders, such as

holding multiple rounds of workshops.

- 46. The SWG MSE PS confirmed that the invited expert, Dr. Larry Jacobson, would be invited to the next SWG MSE PS meetings.
- 47. The SWG MSE PS reaffirmed that future meetings should include scientists, managers and stakeholders to facilitate communication and completion of this important work.

Agenda Item 10. Adoption of report

48. The SWG MSE PS04 Report was adopted by consensus.

Agenda Item 11. Close of the meeting

- 49. The co-Chair thanked the participants for their constructive engagement and productive discussions, the invited expert for his guidance, the Secretariat and the rapporteur for their support, and Vanuatu for its hospitality.
- 50. The meeting closed at 10:35 on 2 September 2023, Port Vila time.

#### Annexes:

- Annex A Agenda
- Annex B List of documents
- Annex C List of participants
- Annex D Specification of simulation for testing HCRs
- Annex E Timeline and tasks

Annex A

## Agenda

Agenda Item 1. Introductory items

- 1.1 Opening of the meeting
- 1.2 Adoption of agenda
- 1.3 Meeting logistics

Agenda Item 2. Overview of the outcomes of previous NPFC meetings

- 2.1 SWG MSE PS03
- 2.2 SSC PS11
- 2.3 COM07
  - 2.3.1 CMM 2023-08 for Pacific Saury
  - 2.3.2 NPFC Performance Review
  - 2.3.3 Resolution on Climate Change

## Agenda Item 3. Overview of MSE

- 3.1 Roles of SWG MSE PS in the NPFC process
- 3.2 Basic principles of MSE
- 3.3 Roles of harvest control rules (HCRs) and management procedures (MPs)
- 3.4 Examples in other RFMOs
- 3.5 Quick demonstration of MSE
- 3.6 Discussion

Agenda Item 4. Review progress on development of an HCR as a short-term task

- 4.1 Management objectives, reference points and tuning criteria
- 4.2 Conditioning of operating models (OMs)
- 4.3 Candidate HCRs and constraints therein
- 4.4 Performance measures
- 4.5 Simulation platform
- 4.6 Template for presentation of results
- 4.7 Other matters

Agenda Item 5. Discussion toward development of management procedures (MPs) as a mid-term goal

- 5.1 Management objectives and some constraint conditions for the regulation of fishery
- 5.2 Technical matters on operating models, MPs, performance measures and simulation

Agenda Item 6. Implementation schedule and safeguard for exceptional circumstances

- 6.1 Implementation schedule of an HCR
- 6.2 Mid-term plan of implementation and its review process
- 6.3 Definition of exceptional circumstances

Agenda Item 7. Other matters

Agenda Item 8. Timeline and future process

- 8.1 Timeline
- 8.2 Future process with assistance of SSC PS
- 8.3 Workplan till SWG MSE PS05 meeting

Agenda Item 9. Recommendations to the Commission

Agenda Item 10. Adoption of report

Agenda Item 11. Close of the meeting

## List of documents

## **MEETING INFORMATION PAPERS**

Document Number	Title
NPFC-2023-SWG MSE PS04-MIP01	Meetings Information
NPFC-2023-SWG MSE PS04-MIP02	Provisional Agenda
NPFC-2023-SWG MSE PS04-MIP03 (Rev. 1)	Annotated Indicative Schedule

## **REFERENCE DOCUMENTS**

Document Number	Title
NPFC-2023-SSC PS11-Draft Report	Draft SSC PS11 meeting report including
	specifications in Annex I
NPFC-2023-SSC PS11-RP02	2nd intersessional SSC PS meeting summary
NPFC-2023-SSC PS11-RP03	3rd intersessional SSC PS meeting summary
CMM 2023-08	CMM 2023-08 for Pacific Saury
	NPFC Performance Review
	Resolution on Climate Change
NPFC-2023-SWG MSE PS03-Final Report	SWG MSE PS03 report

## **INFORMATION PAPERS**

Document Number	Title
NPFC-2023-SWG MSE PS04-IP01	What is "Management Strategy Evaluation"?

## **OBSERVER PAPERS**

Document Number	Title	
NPFC-2023-SWG MSE PS04-OP01	Management Procedure Education & Outreach	
	Tools	

#### List of participants

#### **CO-CHAIRS**

Toshihide KITAKADO kitakado@kaiyodai.ac.jp

Derek MAHONEY derek.mahoney@dfo-mpo.gc.ca

## CANADA

Chris ROOPER chris.rooper@dfo-mpo.gc.ca

Janelle CURTIS Janelle.Curtis@dfo-mpo.gc.ca

#### CHINA

Ce LIU liuce@cofa.net.cn

Yong CHEN yong.chen.2@stonybrook.edu

Libin DAI 644318716@qq.com

Chuanxiang HUA cxhua@shou.edu.cn

Qiuyun MA qyma@shou.edu.cn

## EU

Karolina MOLLA GAZI karolina.mollagazi@wur.nl

## JAPAN

Takumi FUKUDA takumi\_fukuda720@maff.go.jp

Kazuhiro OSHIMA oshima\_kazuhiro28@fra.go.jp

Taiki FUJI fuji\_taiki65@fra.go.jp

Midori HASHIMOTO hashimoto\_midori91@fra.go.jp

Hiroshi KUBOTA kubota hiroshi89@fra.go.jp

Hiroomi MIYAMOTO miyamoto\_hiroomi47@fra.go.jp

Chiaki MIZUGAKI chiaki\_mizugaki010@maff.go.jp

Shin-Ichiro NAKAYAMA nakayama\_shinichiro16@fra.go.jp

Miyako NAYA naya\_miyako88@fra.go.jp Shuya NAKATSUKA nakatsuka\_shuya49@fra.go.jp

Shingo OTA shingo\_ota810@maff.go.jp

Satoshi SUYAMA suyama@affrc.go.jp

Wataru TANOUE wataru\_tanoue550@maff.go.jp

Haruo TOMINAGA haruo\_tominaga170@maff.go.jp

Yukiya UCHIDA yukiya\_uchida230@maff.go.jp

Kyutaro YASUMOTO kyutaro\_yasumoto890@maff.go.jp

## KOREA

Jeongseok PARK jeongseokpark@korea.kr

Hyejin SONG hyejinsong@korea.kr

#### RUSSIA

Vladimir KULIK vladimir.kulik@tinro.ru

Igor CHERNIENKO chernienko.igor@gmail.com

#### **CHINESE TAIPEI**

Yi-Jay CHANG yjchang@ntu.edu.tw

Jhen HSU jhenhsu@ntu.edu.tw

Wen-Bin HUANG bruce@gms.ndhu.edu.tw

## USA

Erin BOHABOY erin.bohaboy@noaa.gov

## VANUATU

Lucy Andrea JOY ljoy@fisheries.gov.vu

Falma AIVIJI falma.pala19@gmail.com

Kevin LIN kevin.mdfc@msa.hinet.net

Ngwele JEYALDA njeyalda@fisheries.gov.vu

Mei-Chin JUAN meichin.mdfc@gmail.com

Ada SOKACH akettner@fisheries.gov.vu

## **OBSERVERS**

## SECRETARIAT

## THE PEW CHARITABLE TRUSTS

Dave GERSHMAN dgershman@oceanfdn.org

Ashley WILSON awilson@pewtrusts.org

## **INVITED EXPERT**

Larry JACOBSON larryjacobson6@gmail.com

## RAPPORTEUR

Alex MEYER meyer@urbanconnections.jp Robert DAY rday@npfc.int

Alex ZAVOLOKIN azavolokin@npfc.int

Sungkuk KANG skang@npfc.int

Natsuki HOSOKAWA nhosokawa@npfc.int

#### Specification of simulation for testing HCRs

#### 1. Management Objectives

The SWG MSE PS **agreed** to continue to base discussions around the three objectives of (a) recovery of the stock, (b) avoiding unsustainable state of the stock, and (c) achieving high and stable catch, with putting a high priority on (a) given the current stock condition.

(a) Recovery of the stock (prioritized objective):

- i. The stock status is recovered above B<sub>tar</sub> within 5 years with 50% probability;
- ii. The stock status is maintained above the  $B_{tar}$  level in each of years 6-10 with 50% probability.
- (b) Avoiding unsustainable state of the stock (secondary objective):
  - i. The annual probability in each of years 6-10 that the stock drops below B<sub>lim</sub> should not exceed 10%;
  - ii. The annual probability in each of years 6-10 that fishing mortality is above  $F_{lim}$  should not exceed 10%.
- (c) Achieving high and stable catch (tertiary objective):
  - i. Average catch over years 6-10 is as high as possible;
  - ii. Catch in each of years 6-10 is as stable as possible.

Note: Any numerical specification such as probabilities and target years stated in the objectives above may require adjustment after the simulation is carried out if none of the evaluated HCRs can meet the management objectives.

Table 1. The current list of default value and potential ranges for biological reference points

<b>Reference</b> point	Default value	Potential range
$B_{tar} = c * B_{MSY}$	c = 1	c = 0.8 - 1.2
$B_{lim} = c * B_{MSY}$	c = 0.35	c = 0.2 - 0.5
$F_{tar} = c * F_{MSY}$	c = 1	c = 0.8 - 1.2
$F_{lim} = c * F_{MSY}$	c = 1.35	c = 1.2 - 1.5

#### 2. Harvest Control Rules (HCRs)

HCR0: TAC<sub>y</sub>= Fmsy\* $\hat{B}_{v-1}$  (as shown in Figure 1)

HCR1: TAC<sub>y</sub> =  $a_{y-1}$ \*Fmsy\* $\hat{B}_{y-1}$ , where  $a_{y-1}$ =min(1,  $\hat{B}_{y-1}/\hat{B}_{msy}$ ) (as shown in Figure 1)

HCR1	Year y-	1	Year y
Jan			SWG MSE
Feb		Recommen P	
Mar		dation of	Commission
Apr		TAC	TAC
May			
Jun	Fishery-	SSC-PS	
Jul	independent survey (y-1)	<ul> <li>Data preparation</li> <li>Fishery-independent</li> </ul>	
Aug		index (up to y-1)	
Sep	Fishery	<ul> <li>Catch series (up to y-2)</li> <li>CPUEs (up to y-2)</li> </ul>	Fishery
Oct		<ul> <li>Assessment</li> </ul>	
Nov		Application of HCR	
Dec			

Figure 1. Illustration of the HCR options (HCR0-HCR1).

Table 2. Additional elements f	or specification of HCRs.
--------------------------------	---------------------------

Item	Options
Input of B in HCR	1) previous single year
	2) average of previous two years
Maximum allowable change	A) 20, 30, $40\%$ + no constraint for option 1)
(MAC) in TAC over two	above
consecutive years	B) 20, 25% and + no constraint for option 2)
	above
Management cycle	1 year

HCR1 (2 options for inputs of B with different MAC options) [4+3]

HCR0 (single B\*single max change for a representative option in HCR) [1]

## 3. Operating models (OMs)

## Basic structure

The SWG MSE PS agreed that Option A (the use of the current interim stock assessment model, BSSPM, as a basis with consideration of uncertainties in estimated parameters and process errors) is to be used as the default option. OMs are to be conditioned based on the most recent BSSPM stock assessment results (aggregated over 3 runs =3 Members for each base case).

For application of HCR0 in year y:

Estimate of biomass in previous year (y-1) as  $\log(\hat{B}_{y-1}\hat{F}_{msy}) = \log(B_{y-1}F_{msy}) - 0.5 \sigma^2 + \varepsilon$ For application of HCR1 in year y: Estimate of B-ratio (B/Bmsy) in previous year (y-1) as

$$\log(\frac{\hat{B}_{y-1}}{\hat{B}_{msy}}\hat{B}_{y-1}\hat{F}_{msy}) = \log(\frac{B_{y-1}}{B_{msy}}B_{y-1}F_{msy}) - 0.5\,\sigma^2 + \varepsilon$$

The error distribution will be assumed by referring the uncertainty in the actual computation.

Item	Value	Note
Catch in 2023	C2023 (actual)?	Preliminary number will
TAC in 2023	TAC2023 = 150,000  (tons)	be available in Dec
		meeting.
Terminal year in OM	1) Use MCMC samples over 3	
conditioned by the 2023	Members' runs in each base case	
BSSPM using the actual data	2) Use a median value over 3	
(B2023)	Members' runs in each base case	
Intrinsic rate of increase (r)	Ditto	
Carrying capacity (K)	Ditto	
Shape parameter (z)	Ditto	
Fmsy in future application of	See the formula and figures above.	
HCR		
B (one year time lag)	See the formula and figures above.	
B/Bmsy	See the formula and figures above.	
Initial year of future	2024	
simulation		
Implementation error	None	

Table 3. Specification of OMs for generating future data as input for HCR

Process errors accounting for environmental effects

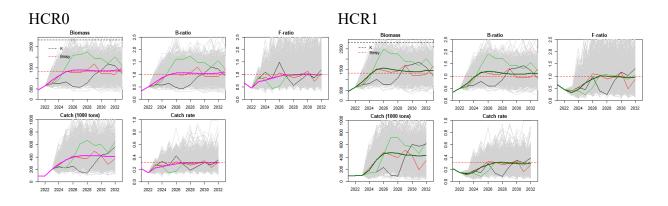
Table 4. Assumptions for process errors

	Model	Value	Note	
M1	IID log-normal	Process error	Tau is a median	Reference scenario
	assumption	$\sim N(0, tau^2)$	process error CV in	
			2023 BSSPM.	
M2	IID log-normal	Process error		(Sensitivity scenario)
	assumption with	~ N(-0.15,		"Climate impacts cause
	a mean	tau^2)		negative productivity"
	adjustment			scenario
M3	IID log-normal	Process error		(Sensitivity scenario)
	assumption with	$\sim N(0.1, tau^{2})$		"Climate impacts cause
	a mean			positive productivity"
	adjustment			scenario

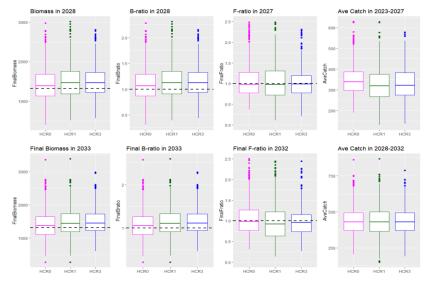
## 4. Performance indicators for evaluating HCRs (tables and figures are only illustrative purposes)

1) Time series plots for Biomass, Bratio, Fratio, catch and catch rate. Time trajectories of several

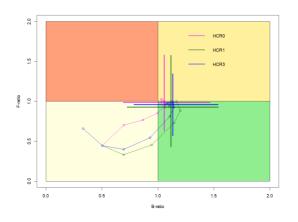
key performance indicators for HCR0, HCR1. The thick line is the median of 1000 simulations, and the three colored lines in each plot show example trajectories (add lines for 10% lower bound).



2) Box plots of performance indicators for. Note that, in this simulation, no restriction was placed on the maximum value of change in consecutive years.



3) Trade-off plots 1: Time trajectories of B- and F-ratios for HCR0 and HCR1 from 2024 to 2033. Each cross refers to the 80% interval for both indices in 2033.



4) Trade-off plots 2: Bratio against the average catch (to come)

5) Tables for Pr(B > Btar), Pr(B < Blim) and Pr(F > Flim) relevant to the objectives (a) and (b) with the default reference points (Btar=Bmsy, Blim=0.35, and Flim=1.35Fmsy). Note that all the probabilities related to the biomass are calculated for the biomass at the beginning of year.

- (a) Recovery of the stock:
  - i. Probabilities that the stock status is above  $B_{tar}$  at 1, 2,..., 10years after the HCR is implemented;
  - ii. Probabilities that the stock status is in Kobe green quadrant at 1, 2,..., 10 years after the HCR is implemented.
- (b) Avoiding unsustainable state of the stock:
  - i. Probabilities that the stock status is below  $B_{lim}$  at 1, 2, ..., 10 years after the HCR is implemented;
  - ii. Probabilities that the fishing mortality exceeds F<sub>lim</sub> at 1, 2, ..., 10 years after the HCR is implemented.
- (c) Achieving high and stable catch:
  - i. Average catch by 1-5, 6-10 years after the HCR is implemented;
  - ii. Annual catch variation by 5, 10 years after the HCR is implemented;
  - iii. Probabilities that the TAC hits the predetermined maximum change by 5, 10 years after the HCR is implemented.

Pr(B > Btar)	P(Kobe green)	Pr(B < Blim)	Pr(F > Flim)	TAC
--------------	---------------	--------------	--------------	-----

Year	HCR0	HCR1	Year	HCR0	HCR1	Year	HCR0	HCR1	Year	HCR0	HCR1	Year	HCR0	HCR1
2021	0.000	0.000	2021	0.000	0.000	2021	1.000	1.000	2021	0.000	0.000	2021	92	92
2022	0.000	0.000	2022	0.000	0.000	2022	0.000	0.000	2022	0.000	0.000	2022	98	98
2023	0.024	0.024	2023	0.024	0.024	2023	0.000	0.000	2023	0.000	0.000	2023	205	103
2024	0.282	0.396	2024	0.267	0.380	2024	0.000	0.000	2024	0.023	0.008	2024	289	215
2025	0.487	0.665	2025	0.393	0.539	2025	0.000	0.000	2025	0.062	0.051	2025	368	364
2026	0.554	0.710	2026	0.374	0.467	2026	0.002	0.001	2026	0.109	0.119	2026	419	454
2027	0.573	0.706	2020	0.343	0.396	2027	0.001	0.000	2027	0.127	0.163	2027	446	481
2028	0.567	0.633	2021	0.351	0.365	2028	0.001	0.000	2028	0.138	0.168	2028	444	463
2029	0.539	0.588	2020	0.351 0.319	0.348	2029	0.000	0.002	2020	0.135	0.100 0.145	2029	439	438
2030	0.518	0.575	2029	0.319 0.295	0.340 0.334	2030	0.003	0.003	2020	0.130 0.140	0.140 0.142	2030	437	426
2031	0.521	0.578	2030	0.295	0.334	2031	0.002	0.001						
2032	0.566	0.618	2031	0.334	0.372	2032	0.002	0.001	2031	0.134	0.132	2031	428	413
2033	0.563	0.620	2032	0.370	0.415	2033	0.003	0.001	2032	0.127	0.123	2032	433	423

#### 5. Implementation schedule

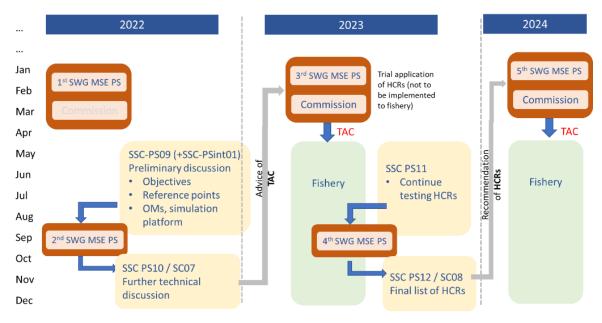


Figure 2. A planned implementation schedule.

Annex E

## **Timeline and tasks**

Meeting	Date	Task	Format
COM07	Mar 22-24, 2023	<ul> <li>Review of management advice from SC</li> <li>Review and endorsement of SWG MSE PS 01-03 reports</li> </ul>	In-person (hybrid)
Intersessional technical work (under SSC PS)	May 30	<ul> <li>Start discussion on CPUE</li> <li>Review other issues if ready</li> </ul>	Virtual
Ditto	June 30	<ul> <li>Review progress on OMs including development of robustness scenarios</li> <li>Review progress on evaluation of HCRs</li> </ul>	Virtual
Ditto	July 27	<ul> <li>Review further progress on OMs</li> <li>Review further progress on evaluation of HCRs</li> </ul>	Virtual
SSC PS11	Aug 28-31	<ul> <li>Review standardized CPUE up to 2022</li> <li>Review Japanese survey estimates including 2023</li> <li>Review progress on new assessment models and finalize a set of models and specification</li> <li>Review progress on HCR works</li> <li>Conduct initial BSSPM analyses to see if there are any gaps between 2022 and 2023 assessments</li> </ul>	In-person (hybrid)
SWG MSE PS04	Aug 31-Sep 2	<ul> <li>Review progress on HCR works</li> <li>Finalize a set of OMs, management objectives and template of performance metrics and candidate HCRs</li> <li>Capacity building</li> </ul>	In-person (hybrid)
Intersessional technical work (under SSC PS)	Oct-Nov	Review progress on tasks identified in SWG MSE PS 04	Virtual
SSC PS12	Dec 11-14	<ul> <li>Update BSSPM analyses and provide recommendations to SC/COM</li> <li>Review progress on new assessment models and finalize a set of models and specification (relevant to the mid-term MSE work as conditioning of operating models)</li> <li>Finalize technical works</li> </ul>	In-person (hybrid)
SWG MSE PS05	Jan 18-20, 2024	Select an HCR and make a recommendation to the Commission	In-person (hybrid)
COM08	Apr 15-18, 2024	Adoption of CMM on HCR for PS?	In-person (hybrid)