

NPFC-2020-SC05-WP08

#### **NPFC Data Management System**

**Abstract:** The intent of this paper is to report about the progress in the development of Scientific Committee-related data management system to all Members.

# Update on the development of the NPFC Data Management System since the 4<sup>th</sup> Scientific Committee Meeting

Last year has seen a number of developments in the NPFC data management system and this paper will focus on projects related to the Science Committee.

#### 1. NPFC website

The quick links section on the right panel of the front page was added to give quick and easy access to pages that Members need to visit regularly.

- a. The Significant dates/events section is for meeting schedules displayed in list form or as monthly calendar items.
- b. Pacific Saury Weekly Report displays the cumulative catch of all Members in graph and tabular form and gives access to designated Member representatives to enter weekly catch data.
- c. Collaboration is the direct link to the discussion pages of the scientific committee, and its subsidiaries.
- d. The Annual reports link redirects to the e-Annual Report and displays all historical annual reports submitted by Members.





+81-3-5479-8717

+81-3-5479-8718

Email secretariat@npfc.int


Web www.npfc.int

**FAX** 

e. Quick links also include HSBI, HSBI Events, and Vessel Registry

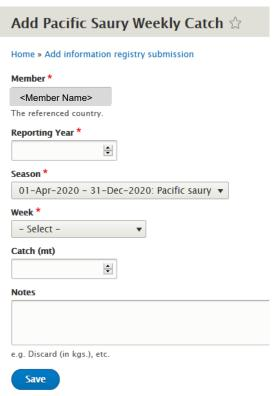
### a. Significant dates/events

The Secretariat is tasked to manage the schedule of the commission and all major dates are displayed in this calendar. By default, the general public can see this scheduled item/event but can be configured to be shown only to Members.

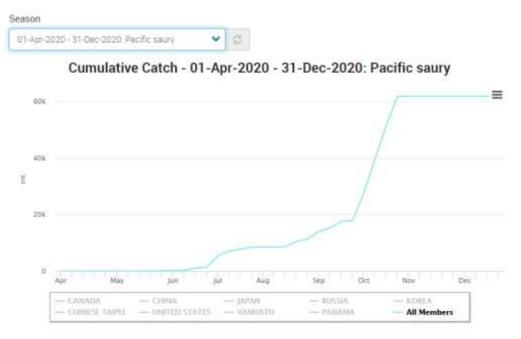


## b. Pacific Saury Weekly Report

Designated represented of Members with Pacific Saury fisheries are required to enter weekly catch data (in metric tons).

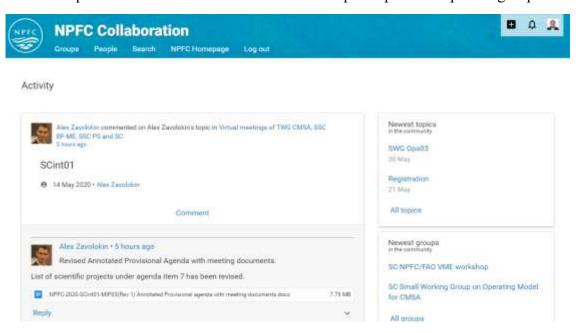


Members can view the cumulative total of Pacific Saury fisheries catch data and their own data. However, other Member's catch data are not displayed.



#### c. Collaboration

The NPFC Collaboration page is only accessible to NPFC Members registered to particular discussion groups, i.e. SC, SSC PS, TWG CMSA, SSC BF-ME, etc. Access requires NPFC Members account and active participation to specific groups.

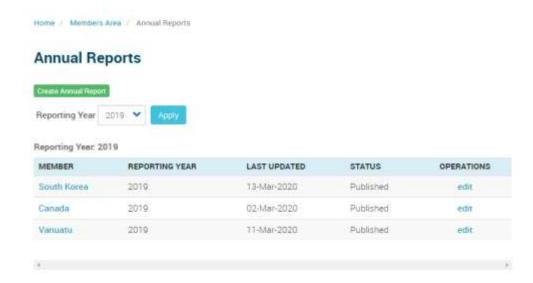


### d. Annual Reports

The Annual Reports section is accessible to all NPFC Members



The Annual Reports section also has a link to the e-Annual Report where designated Member representatives can enter their report for the fiscal year. From 2021, we request Member representatives to use the e-Annual Report.



## 2. NPFC GIS Map

The NPFC GIS Map has recently been updated to include the Pacific Saury Catch and Effort data, including sea surface temperature per grid from 1994 to 2018.

https://www.npfc.int/science/gis/catch-effort/saury

## Pacific Saury - Catch / Effort

