Science Advice Progress and Milestones(?) for NPFC Priority Species

Basic ingredients for stock assessment

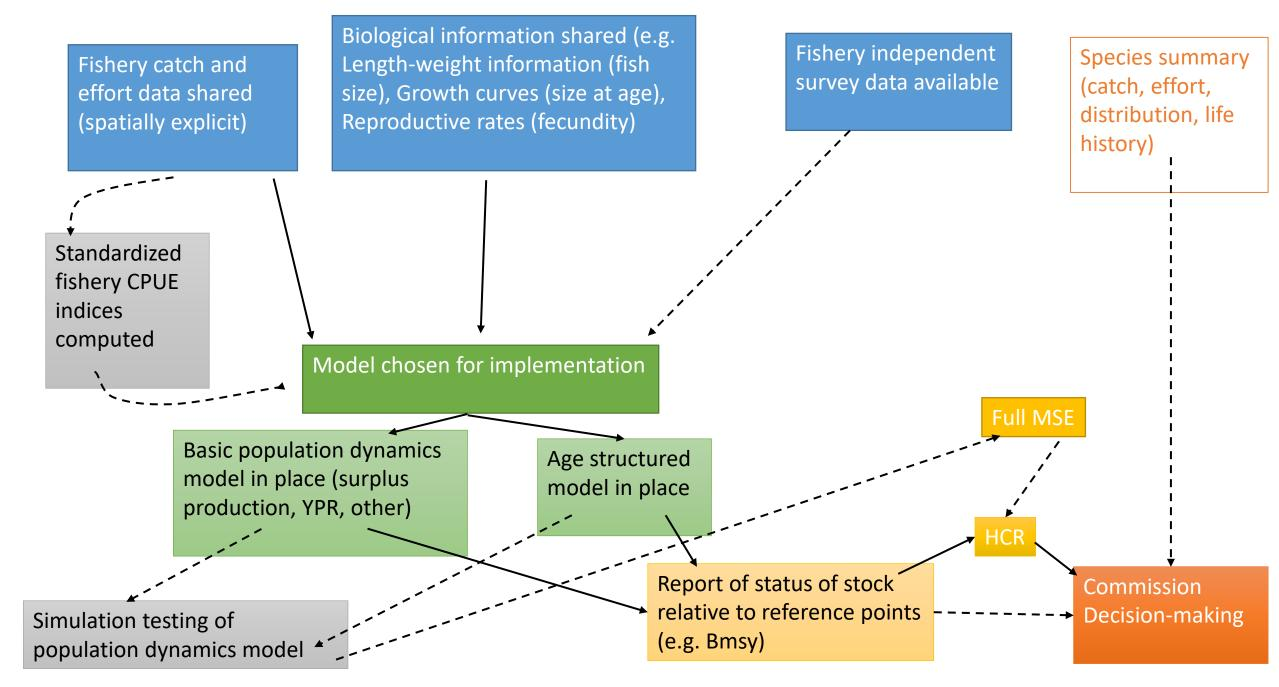
Catch

Index of abundance (survey index, catch-per-unit-of-effort)

Biological data (fish size, size at age, fecundity)

Model appropriate for the data

Generic process for management advice (NPFC flavor)



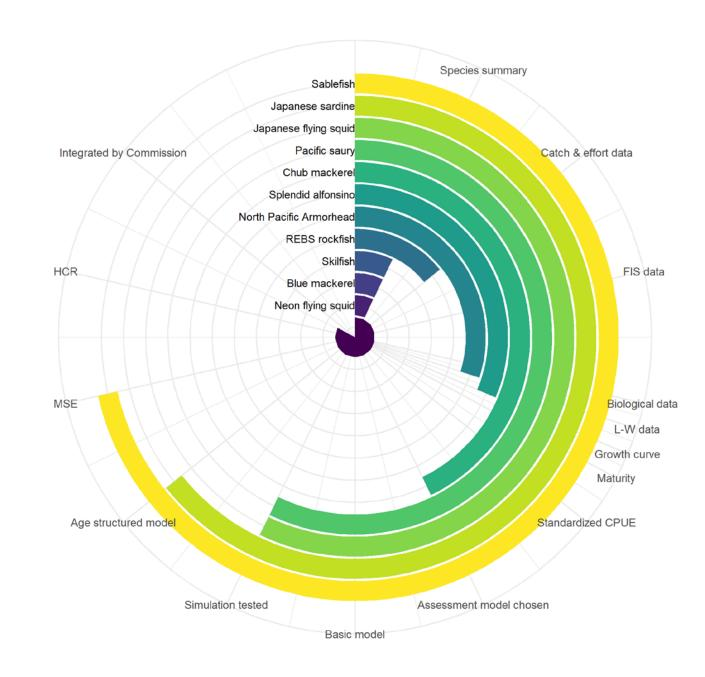
NPFC Species

8 Priority Species identified in 2012

- Pelagics
 - Pacific saury
 - Chub mackerel
 - Blue mackerel
 - Neon flying squid
 - Japanese flying squid
 - Japanese sardine
- Bottom Fish
 - North Pacific armorhead
 - Splendid alfonsino

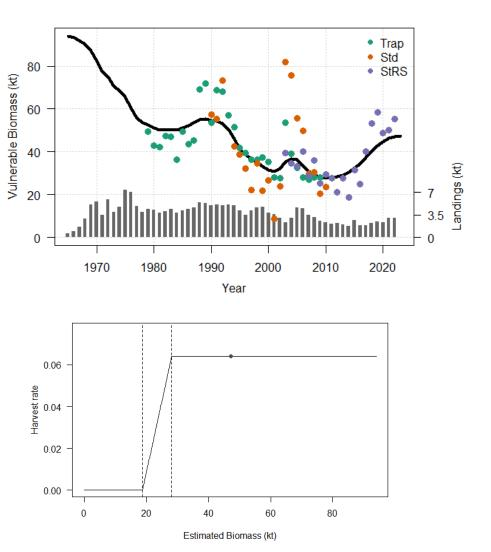
Species that are targeted but not on list

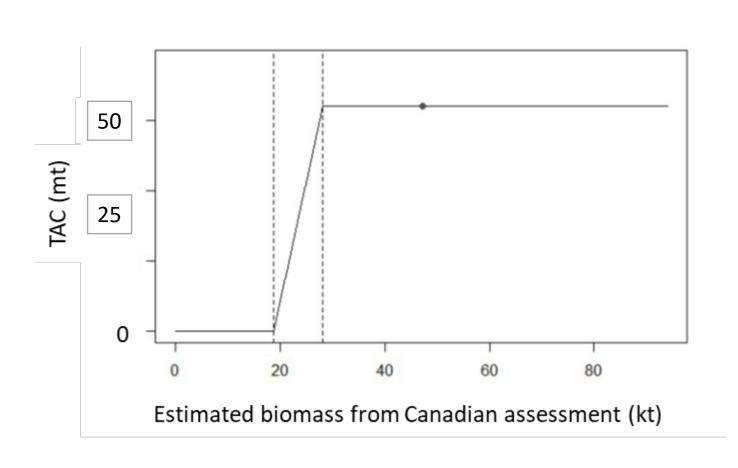
- Sablefish
- Skilfish
- Rougheye and Blackspotted rockfish



					Japanese			North				
		Pacific	Chub	Japanese	flying squid	Neon flying	Blue	Pacific	Splendid		REBS	
	Activity or milestone	saury	mackerel	sardine	(winter)	squid	mackerel	Armorhead	alfonsino	Sablefish	rockfish	Skilfish
	Species summary completed (catch, effort,											
	distribution, life history)	Υ	Υ	Υ	Υ	Υ	Υ	Υ	Υ	Υ	Υ	SC09
	Fishery catch and effort data shared (spatially											
Catch data	explicit)	Υ	Υ	Υ	Υ	Υ	Υ	Υ	Υ	Υ	Υ	N
	Standardized fishery CPUE indices computed	Υ	Υ	N	N	N	N	N	N		N	N
Abundance												
data	Fishery independent survey data available	Υ					Υ			Υ		
Biology data	Biological information shared (NPFC CA)	Υ	Υ	Υ	Υ	Υ	Υ	Υ	Υ	Υ	Υ	N
Modeling	Model (or models) chosen for implementation	Υ	Υ	N	N	N	N	N	N	Υ	N	N
	Basic population dynamics model in place (surplus											
	production, YPR, other)	Υ			Υ	Υ		SC09?	SC09			
	Age structured model in place	SC09	SC09	Υ			Υ			Υ		
	Simulation testing of population dynamics model	Υ	Υ	N	N	N				Υ		
		SWGMSE										
	MSE	05		N	N	N	N			Υ		
				Could link	Could link	Could link	Could link			SC09 -		
				HCR to	HCR to	HCR to	HCR to			linked to		
Rules and		SWGMSE		Japanese	Japanese	Chinese	Japanese			Canadian		
advice	HCR	05		assessment?	assessment?	assessment?	assessment?			assessment		
	Advice integrated into Commission Decision-											
	making	COM08										
						Chinese						
				Japanese	Japanese	domestic	Japanese					
				domestic	domestic	assessment	domestic					
				assessment	assessment	includes	assessment			Domestic		
				includes	includes	only NPFC	includes			assessments		
Comment				NPFC data	NPFC data	data	NPFC data			in place		

Sablefish example: linking to domestic assessment





Potential Suggestions

- Streamline reporting to Commission from the SC
 - Statements of status for each species (e.g. saury text, NPA text)
 - Time series of catch, effort for all species (with pictures)
 - CPUE standardized or biomass (if model) where available
- 5-10 year stock assessment review cycle

Consider collecting fishery catch data (establish observer program)